VARIABLE DATA PRINTING (VDP) ARTWORK REQUIREMENT

VDP TYPE

- Text*
- Numbering
- Numbering + Text

SHIRT

- Front
- Back
- Front + Back

PANTS

- Left
- Right
- Left + Right

*NOTE

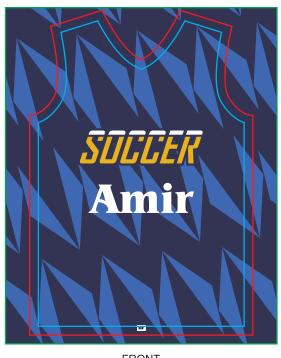
- Numbering \rightarrow Max 3 Digits
- Text → Max 9 Characters
- Ensure VDP is within the safe zone
- All font type is allow, font type need prepare font file submit with Artwork Preparation File.



VDP ARTWORK PREPARATION FILE

In the artwork template (size M), need to prepare a sample of Numbering / Text (in the location desired font type and font size)

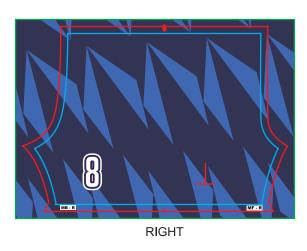
Shirt VDP






FRONT

Pants VDP








VDP ARTWORK PREPARATION FILE

IMPORTANT:

- 1. VDP must be followed to our Printing guideline. Please ensure all VDP is following to our requirement.
- 2. Keep all important details inside the Printable Area.
- 3. VDP printable area as below:





VDP ARTWORK PREPARATION FILE (SITUATION 1: FRONT ONLY)

VDP information have to be prepare in Excel file, in the following format.

(Plese indicate Front or Back / Text or Numbering)

Size	Front	
S	Amir	
S	Ling	
M	Muthu	
M	Thomas	
L	Low	
L	Ali	
XL	Adam	
2XL	Kumar	
3XL	Joseph	
7XL	Jalil	

Size	Front
S	1
S	2
M	3
M	4
L	5
L	6
XL	7
2XL	8
3XL	9
7XL	10

Text only

Numbering only

Size	Front Front	
S	Amir	1
S	Ling	2
M	Muthu	3
M	Thomas	4
L	Low	5
L	Ali	6
XL	Adam	7
2XL	Kumar 8	
3XL	Joseph 9	
7XL	Jalil 10	

Text + Numbering



VDP ARTWORK PREPARATION FILE (SITUATION 2: BACK ONLY)

VDP information have to be prepare in Excel file, in the following format.

(Plese indicate Front or Back / Text or Numbering)

Size	Back	
S	Amir	
S	Ling	
M	Muthu	
M	Thomas	
L	Low	
L	Ali	
XL	Adam	
2XL	Kumar	
3XL	Joseph	
7XL	Jalil	

Size	Back
S	1
S	2
M	3
M	4
L	5
L	6
XL	7
2XL	8
3XL	9
7XL	10

Text only

Numbering only

Size	Back Back	
S	Amir	1
S	Ling	2
M	Muthu	3
M	Thomas	4
L	Low	5
L	Ali	6
XL	Adam	7
2XL	Kumar	8
3XL	Joseph	9
7XL	Jalil 10	

Text + Numbering



VDP ARTWORK PREPARATION FILE (SITUATION 3: FRONT + BACK)

VDP information have to be prepare in Excel file, in the following format.

(Plese indicate Front or Back / Text or Numbering)

Size	Front	Back
S	1	1
S	2	2
М	3	3
М	4	4
L	5	5
L	6	6
XL	7	7
2XL	8	8
3XL	9	9
7XL	10	10

Size	Front	Back
S	Amir	Amir
S	Ling	Ling
M	Muthu	Muthu
М	Thomas	Thomas
L	Low	Low
L	Ali	Ali
XL	Adam	Adam
2XL	Kumar	Kumar
3XL	Joseph	Joseph
7XL	Jalil	Jalil

Front Numbering | Back Numbering

Size	Front	Back
S	Amir	1
S	Ling	2
M	Muthu	3
M	Thomas	4
L	Low	5
L	Ali	6
XL	Adam	7
2XL	Kumar	8
3XL	Joseph 9	
7XL	Jalil 10	

Front Text	Back Text
I TOTIL TOXL	Dack I CAL

Size	Front	Back
S	1	Amir
S	2	Ling
M	3	Muthu
M	4	Thomas
L	5	Low
L	6	Ali
XL	7	Adam
2XL	8	Kumar
3XL	9	Joseph
7XL	10	Jalil

Front Text | Back Numbering

Front Numbering | Back Text



VDP ARTWORK PREPARATION FILE (VARIOUS SITUATION)

VDP information have to be prepare in Excel file, in the following format.

(Plese indicate Front or Back / Text or Numbering)

Size	Front	Front	Back
S	Amir	1	Amir
S	Ling	2	Ling
M	Muthu	3	Muthu
M	Thomas	4	Thomas
L	Low	5	Low
L	Ali	6	Ali
XL	Adam	7	Adam
2XL	Kumar	8	Kumar
3XL	Joseph	9	Joseph
7XL	Jalil	10	Jalil

Size	Front	Front	Back
S	Amir	1	1
S	Ling	2	2
М	Muthu	3	3
M	Thomas	4	4
L	Low	5	5
L	Ali	6	6
XL	Adam	7	7
2XL	Kumar	8	8
3XL	Joseph	9	9
7XL	Jalil	10	10

Front Text + Numbering | Back Text

Oine Frank Bask Bask

Size	Front	Back	Back
S	Amir	Amir	1
S	Ling	Ling	2
М	Muthu	Muthu	3
М	Thomas	Thomas	4
L	Low	Low	5
L	Ali	Ali	6
XL	Adam	Adam	7
2XL	Kumar	Kumar	8
3XL	Joseph	Joseph	9
7XI	.lalil	.lalil	10

Front Text + Numbering | Back Numbering

Size	Front	Back	Back
S	1	Amir	1
S	2	Ling	2
М	3	Muthu	3
М	4	Thomas	4
L	5	Low	5
L	6	Ali	6
XL	7	Adam	7
2XL	8	Kumar	8
3XL	9	Joseph	9
7XL	10	Jalil	10

Front Text | Back Text + Numbering

Front Numbering | Back Text + Numbering



VDP ARTWORK PREPARATION FILE (VARIOUS SITUATION)

VDP information have to be prepare in Excel file, in the following format. (Plese indicate Front or Back / Text or Numbering)

Size	Front	Front	Back	Back
S	Amir	1	Amir	1
S	Ling	2	Ling	2
М	Muthu	3	Muthu	3
М	Thomas	4	Thomas	4
L	Low	5	Low	5
L	Ali	6	Ali	6
XL	Adam	7	Adam	7
2XL	Kumar	8	Kumar	8
3XL	Joseph	9	Joseph	9
7XL	Jalil	10	Jalil	10

Front Text + Numbering | Back Text + Numbering



VDP ARTWORK PREPARATION FILE (ROUND NECK / V NECK WITH PANTS)

VDP information for shirt and pants have to be prepare in same Excel file, in the following format (Plese indicate Front or Back / Left or Right / Text or Numbering)

Shirt	
Size	Back
S	Amir
S	Ling
M	Muthu
M	Thomas
L	Low
L	Ali
XL	Adam
2XL	Kumar
3XL	Joseph
7XL	Jalil

Shirt	
Size	Front
S	1
S	2
M	3
M	4
L	5
L	6
XL	7
2XL	8
3XL	9
7XL	10

Text only

Numbering only

Pants		
Size	Left	Right
S	Amir	1
S	Ling	2
M	Muthu	3
M	Thomas	4
L	Low	5
L	Ali	6
XL	Adam	7
2XL	Kumar	8
3XL	Joseph	9
7XL	Jalil	10

Text + Numbering



FILE PREPARATION

Please always refer to table below for page arrangement before submit your artwork.

IMPORTANT:

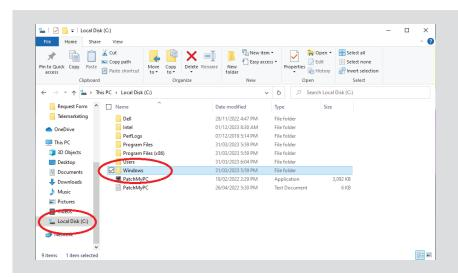
All file need to prepare in Zipped File before upload artwork.

Print Color	Print Side	File
4C	4C + 4C (Both Side)	File 1 (Excel) VDP information xls, xlsx, CSV *Round neck / V neck with pants VDP information prepare in same file
		File 2 (TTF / OTF / WOFF and Others) VDP Font File All font type is allow
		File 3 (PDF) - Shirt Printing Artwork + VDP Identity & Location
	File 4 (PDF) – Pants Printing Artwork + VDP Identity & Location *Round neck / V neck with pants need prepare pants Artwork in separate file	



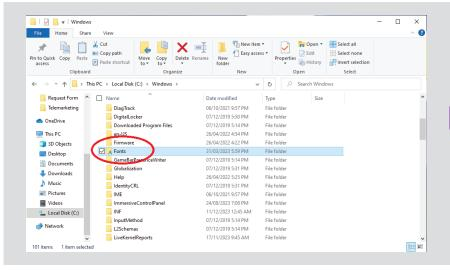
FONT FILE PREPARATION

Follow these instructions to prepare FONT FILE.



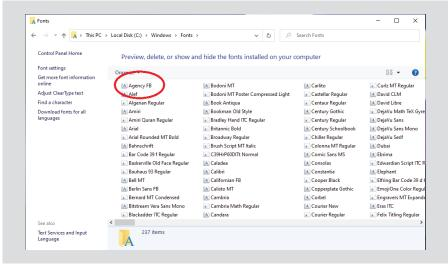
STEP 1

- Open your File Explorer.
- Click "Local Disk (C:)".
- · Click "Windows file folder".



STEP 2

In Windows file folder, click "Fonts".



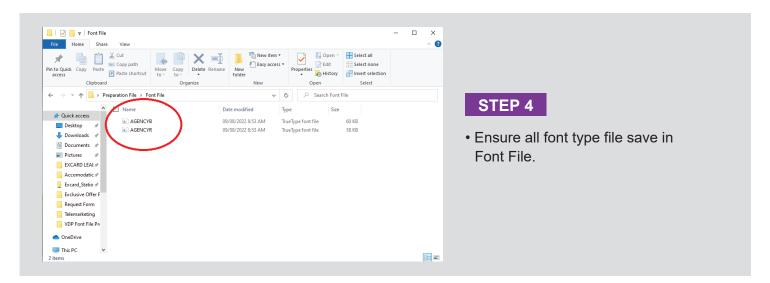
STEP 3

- Open Fonts file folder, select Font Type desire.
 Example : Agency FB
- Copy the Font File desire, save file with M Size Template and VDP Sample file.



FONT FILE PREPARATION

Follow these instructions to prepare FONT FILE.





STEP 5

- Save all preparation file in 1 folder.
- Ensure the folder save on Zipped File.
- The preparation file shall be displayed as this.

